

# Type TN1 H<sub>2</sub> WEH® Receptacle

for refueling of cars with hydrogen



#### **DESCRIPTION**



#### **Features**

- Low-noise refueling
- Version with and without integrated self-cleaning particle filter (50 resp. 40 micron)
- Integrated high-flow check valve
- Sealing-friendly design
- Coding for pressure range / gas type

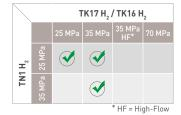
The WEH® TN1 H, Receptacle is designed specifically for hydrogen refueling of cars. Due to the internal aerodynamic design the receptacle gives low noise (no high frequency whistle) combined with maximum flow rate and fast filling. The receptacle is a very durable unit, minimizing maintenance and down-time. The WEH® TN1 H, Receptacle has an integrated check valve system which is designed to minimize the effect that dirt particles have on the sealing components within the receptacle. The TN1 H<sub>2</sub> is also equipped with a coding for pressure range and gas type.

#### Enhanced safety by integrating a particle filter

Using an integrated particle filter avoids dirt ingress and therefore leakage from the receptacle which gives enhanced safety.

#### **Application**

Receptacle for refueling of cars with hydrogen.

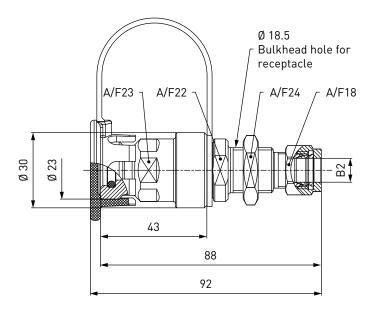


#### **TECHNICAL DATA**

Characteristics	Basic version	Options
Nominal bore (DN)	8 mm	On request
Pressure range	PN = 25 MPa (3,600 psi)   PS = 35 MPa PN = 35 MPa (5,000 psi)   PS = 45 MPa	Pressure range 11 MPa resp. 50 MPa on request
Temperature range	-40 °C up to +85 °C (-40 °F up to +185 °F)	On request
Material	Corrosion resistant	On request
Sealing material	Hydrogen resistant	On request
Design	With protection cap, with resp. without integrated particle filter (50 resp. 40 micron), integrated check valve and fittings (only for receptacles with tube fitting)	
Conformity / Tests / Approvals	e 1 00 0008 (Regulation (EC) No. 79/2009) SAE J2600:2002	

# ORDERING | WEH $^{\scriptsize (B)}$ TN1 H $_{\tiny 2}$ Receptacle with tube fitting and filter (50 micron)

approx. dimensions (mm)

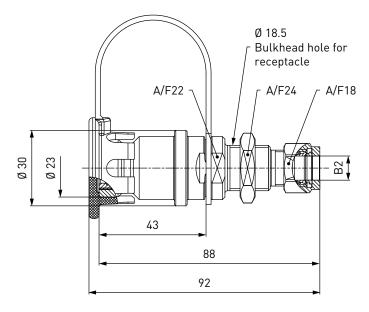




Part No.	Description	DN	Pressure (PN)	B2
C1-31315-X1-X01	TN1 H <sub>2</sub>	8	25 MPa / 3,600 psi	Tube Ø 3/8"*
C1-31316	TN1 H <sub>2</sub> (e1)	8	35 MPa / 5,000 psi	Tube Ø 3/8"*
C1-70661-X01	TN1 H <sub>2</sub>	8	25 MPa / 3,600 psi	Tube Ø 10"*
C1-35426	TN1 H <sub>2</sub> (e1)	8	35 MPa / 5,000 psi	Tube Ø 10*

<sup>\*</sup> double ferrule fitting

# ORDERING | WEH $^{\circledR}$ TN1 $\rm H_2$ Receptacle with tube fitting, without filter approx. dimensions (mm)





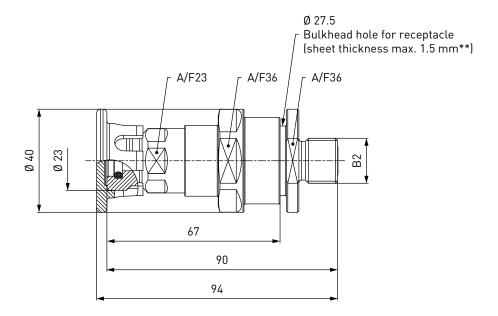
Part No.	Description	DN	Pressure (PN)	B2
C1-18480/4-X01	TN1 H <sub>2</sub>	8	25 MPa / 3,600 psi	Tube Ø 3/8"*
C1-18481/4-X01	TN1 H <sub>2</sub>	8	35 MPa / 5,000 psi	Tube Ø 3/8"*
C1-32456	TN1 H <sub>2</sub> (e1)	8	35 MPa / 5,000 psi	Tube Ø 10*

<sup>\*</sup> double ferrule fitting

## Ordering / Spare parts

# ORDERING | WEH® TN1 H, Receptacle prepared for data interface, with filter (40 micron)

approx. dimensions (mm)





Part No.	Description	DN	Pressure (PN)	B2 (male thread)
C1-85965	TN1 H <sub>2</sub> (e1)	8	35 MPa / 5,000 psi	UN 11/16"-16 for sealing with 0-Lok <sup>®</sup> Face Seal* for tube Ø 10 (3/8")

<sup>\*</sup> Face Seal acc. to SAE J1453

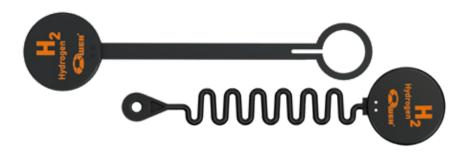
Other connection sizes and versions on request.

#### **SPARE PARTS**

Various parts are available as spares for the WEH $^{\odot}$  TN1 H $_{2}$  Receptacle.

### Protection cap

Protection cap with a strap to protect the TN1  $\rm{H}_{2}$  receptacle from dirt ingress.



Part No.	Description	
C1-87803	Protection cap	
C1-85984	Protection cap for receptacles prepared for data interface	

<sup>\*\*</sup> Please indicate when ordering if thicker sheet metals are needed! Data interface and fittings not included!



#### Technical explanations

#### **TECHNICAL EXPLANATIONS**

#### Abbreviations/Definitions

For explanation of abbreviations and definitions of terms see Technical Appendix of the corresponding catalog or www.weh.com

The illustrations and/or images used in these data sheet are particularly provided for illustrative purposes only and may differ in some details from the actual product. For binding information, please refer to your individual orders.

#### Safe product selection

Our  $WEH^{\otimes}$  Products are designed to be operated by qualified professional users (insofar as  $WEH^{\otimes}$  Products are also designed to be operated by other users in individual cases, this is explicitly stated in the corresponding operating instructions). Please note that WEH does not know your system and therefore - also due to the large number of different potential applications of WEH® Products - cannot perform tests on all potential  $types of application. You alone are responsible for the selection, configuration and suitability of WEH^{\otimes} Products, especially according to the require$ ments of your system. Before purchasing WEH® Products, please particularly ensure that our products are compatible with your intended use, your performance data, your material and fluids, your system concept and your system limits according to our product specifications. Please also consider your technical and legal requirements for operation, handling and maintenance. The quality and safety of WEH $^{\circ}$  Products is our highest priority. For this reason, WEH® Products may not be used outside the specifications in the relevant data sheets and product descriptions. If you are not sure whether the WEH® Product is suitable for your system and intended use, please contact us in advance. We also strongly recommend that you refrain from using third-party spare parts or a combination of WEH® Products with unsuitable third-party products. You alone are responsible for reviewing the suitability of third-party products. WEH® Products and WEH® Spare parts comply with our quality and safety standards.

 $WEH^{@}$  Products are generally products which may be subject to wear and fatigue during operation and depending on your individual application/use. For details - in particular regarding the corresponding minimum inspection and maintenance intervals - please refer to the respective operating instructions for the WEH® Product.

#### Explanation on the Pressure Equipment Directive

These WEH® Products are generally classified as pressure accessories in accordance with Article 2 (5) of the Pressure Equipment Directive 2014/68/EU and are considered to be similar to piping. These WEH $^{\odot}$  Products may not be used as safety accessories. Furthermore, it is pointed out, that these WEH® Products are designed and placed on the market in accordance with the requirements of Article 4 (3) of the Pressure Equipment Directive 2014/68/EU. The assessment with regard to a different classification can, however, be made on request.

#### External change management

WEH reserves the right to update, optimise and adjust its products continuously. This may result in corresponding changes of the product. Customers will be informed proactively or unsolicited by WEH only in individual cases about product updates, product optimisations and/or product adaptations that have been carried out. You are free to contact WEH at any time to request information about any product updates, product optimisations and/or product adjustments.

© All rights reserved, WEH GmbH. Any unauthorized use is strictly forbidden. Subject to alteration. No liability will be assumed for any content. Herewith previous versions are no longer valid.

#### >> Contact

More questions? - Great! Don't hesitate to contact our experts.

Manufacturer:

WEH GmbH Gas Technology

Josef-Henle-Str. 1

89257 Illertissen / Germany

Phone: +49 7303 95190-0 E-Mail: h2sales@weh.com Wehsite: www.weh.com